

Didactic Project



3º & 4º SECONDARY EDUCATION STAGE

A Christmas Carol



INDEX

1. JUSTIFICATION OF THE PROPOSAL	3
2. OBJETIVES	3
3. METHODOLOGY	4
4. ACTIVITIES	5



BEFORE THE PERFORMANCE...

SESSION 1 : SYNOPSIS AND CHARACTERS	8
ACTIVITY 1 : SYNOPSIS	8
ACTIVITY 2: WHO WAS CHARLES DICKENS?	9
ACTIVITY 3 : THE CHARACTERS	10
SESSION 2: UNDERSTANDING THE PLAY	14
ACTIVITY 1 : WHAT IS HAPPENING?	14
ACTIVITY 2: "CHRISTMAS TIME HAS COME TO TOWN"	15
ACTIVITY 3 : CHRISTMAS SPIRITS	17
SESSION 3: THE ENDING	18
ACTIVITY 1 : SPOT THE MISTAKE	18
ACTIVITY 2: NEW WORDS	19
ACTIVITY 3: WHAT HAPPENS NEXT?	21
ACTIVITY 4: PAST SIMPLE AND PRESENT PERFECT	22



AFTER THE PERFORMANCE...

SESSION 4 : EXPRESS YOURSELF23ACTIVITY 1 : WHAT DID YOU THINK?23ACTIVITY 2 : WRITE YOUR OWN REVIEW!24ACTIVITY 3 : YOUR TURN!25



1. JUSTIFICATION OF THE PROPOSAL

- Theatre as a tool for stimulating and encouraging the student to discover, learn and apply the language he/ she has learned.
- The plays present social content and are also focused on an educational/student environment that will allow the students to identify with the values contained therein.
- The scripts, apart from allowing the play to be performed in the theatre thus creating the recreational and aesthetic aspect, also help to develop communicative functions, vocabulary and grammatical structures. These can be worked on beforehand in class using a series of worksheets to facilitate understanding of the plot and contribute to language learning. This didactic material is adjusted to the level of the students according to the objectives stipulated for the relevant level by the Ministry of Education.

2. OBJECTIVES:

General:

- Listening to and understanding messages in a variety of verbal exchanges, utilizing the information transmitted to carry out specific tasks.
- Expressing oneself and interacting orally in simple and common situations, using verbal and non-verbal procedures and adopting a respectful attitude.
- Writing a variety of texts with different endings, with the help of templates and models.
- Reading a variety of texts in order to understand them, extracting general and specific information for a preestablished goal.
- Valuing a foreign language as a mean of communication and understanding between people with different places of origin, culture and languages.
- Acquiring knowledge of linguistic, geographic and cultural features of the country where the foreign language is spoken.
- Understanding that theatre is a source of pleasure and personal enrichment, thus fostering his/her interest in it.

Specific:

- Fostering an interest in taking part in oral exchanges about routines and situations from daily life in the foreign language.
- Working on language prosody: aspects of phonetics, rhythm, accentuation and intonation.
- Familiarising the student, from the start, with the plot and different characters in the play, in order to facilitate comprehension of the performance at the theatre.
- Developing two communicative functions per level, providing the student with all the syntactic, grammatical, lexical and phonetic knowledge that make up the said functions in order for the student to be able to grasp them.
- The four basic skills that each reader needs to develop in order to communicate optimally will also be worked on: listening and reading comprehension (L.C. R.C.) and written and oral expression (W.E. O.E).





4

3. METHODOLOGY

Presentation of Material:

The didactic worksheets included with the material, available to both students and teachers, are designed to be completed over four 60 minute sessions. The idea behind this is for the worksheets to be integrated into the class routine, reinforcing or applying previous knowledge or introducing new but simple content for a specific level.

Structure cZA Uh/f]U:

The objective of the first, second and third sessions is to give the students the necessary preparation in order for them to be able to watch the play without any comprehension problems on the day of the performance.

The fourth session will focus on expression. After having seen the play, the students will be allowed to express their opinions on the performance (comparing the actual ending with the ending they had previously imagined; comparing the behaviour of the actors with their own).



BEFORE THE PERFORMANCE

3º & 4º E.S.C).	OBJECTIVES	COMPETENCIES
SESSION 1	Activity 1	 Familiarisation with the plot 	• R.C. • O.E.
	Activity 2	 Familiarisation with the author 	• R.C. • O. E.
	Activity 3	Familiarisation with the characters	• R.C. • W.E.
SESSION 2	Activity 1	Discriminating sounds	• L.C.
	Activity 2	Listening to a song	• L.C.
	Activity 3	Discussing opinions	• R.C. • O.E.
SESSION 3	Activity 1	Testing grammar	• R.C. • W.E.
	Activity 2	New vocabulary	R.C.O. E.W.E.
	Activity 3	Verifying hypotheses	• R.C. • O. E.
	Activity 4	Role play	• R. C. • W. E.

recursos

AFTER THE PERFORMANCE

3º & 4º E.S.(Э.	OBJECTIVES	COMPETENCIES
SESSION 4	Activity 1	Testing knowledge	• O.E.
	Activity 2	 Talking about the play 	• W.E.
	Activity 3	 Listening to a song 	• O.E.





SELECTED APPROACH:

Although our main objectives are to foster interest in theatre and to help the student to grasp two new communicative functions, our approach is intended to be entertaining, visual and communication-based. Indeed, on these worksheets, we can find many activities presented in the form of games, which also provide moments of fun in class. Finally, all sessions require the students to express themselves, with activities focusing on situations from daily life, or even role play. As such, our goal is to offer activities as an alternative to the routine of the classroom routine and to make learning a second language more appealing. All of this work is presented as project of the utmost interest: seeing a play in a foreign language.

ADVICE AND RECOMMENDATIONS:

Before starting on the worksheets and the activities proposed therein, the students must have a copy of the play in order to go on to read it. Similarly, given that there are many activities requiring useful and modern resources, there must also be a CD player in the classroom for listening to the scenes and songs. All this material (play, CD, worksheets) is available on the following website: www.recursosweb.com

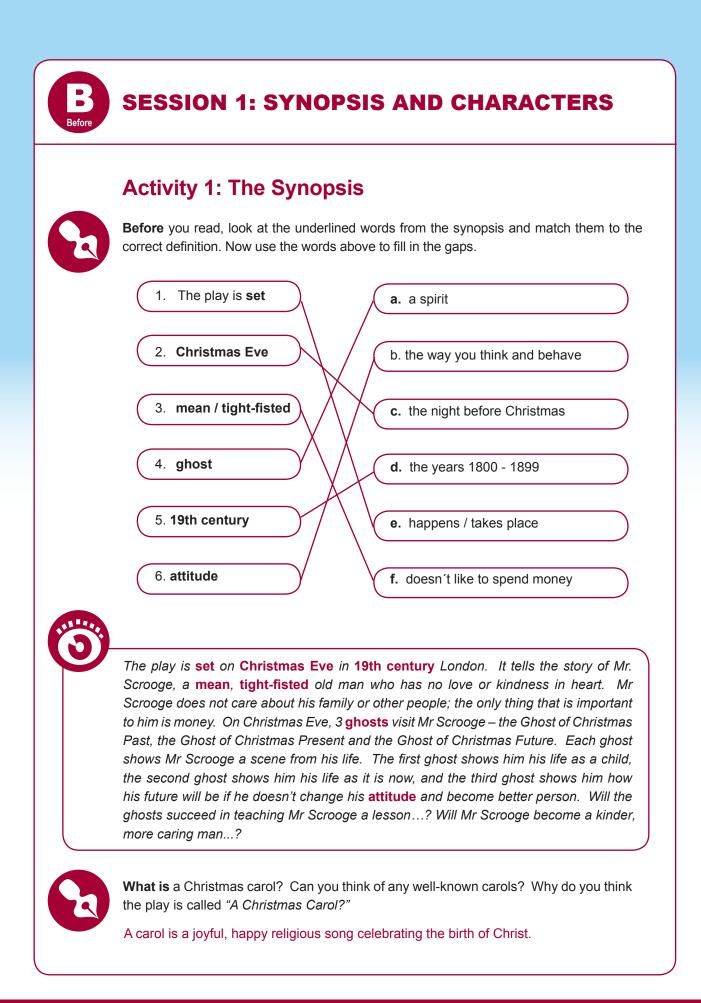
In the student section, the sessions are spread out over several worksheets. It is advisable to make as many copies as there are students as soon as possible. As soon as the students have the worksheets, they will be able to complete them, following the instructions given for each exercise and with help from additional materials such as dictionaries and reference manuals in class.

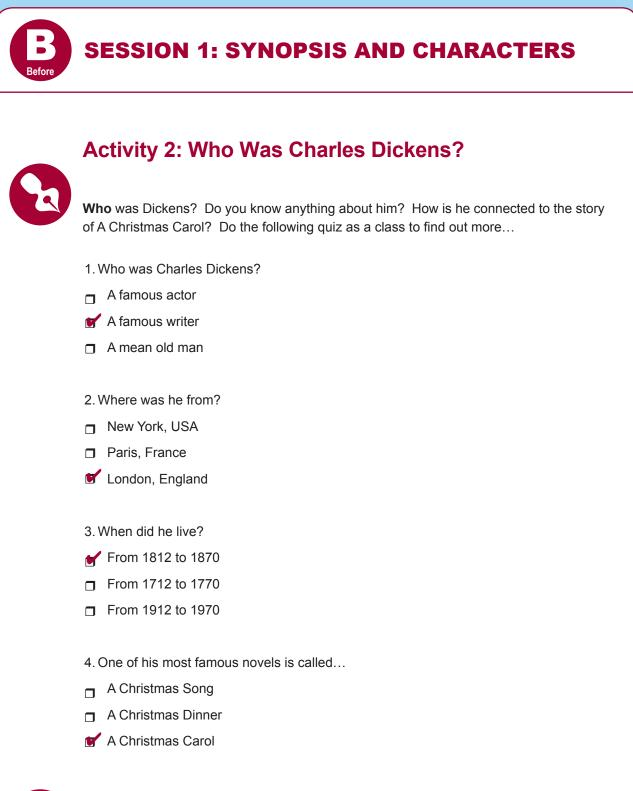
In the teacher's section, you will find all the activities designed for the students as well as all the correct answers to the questions.

The activities on the didactic worksheets are designed to train the four basic skills in foreign language acquisition: Listening Comprehension, Reading Comprehension, Written Expression and Oral Expression.

Through these skills, a range of vocabulary, grammatical structures and phonetic aspects are developed in order to acquire a series of communicative functions that we consider to be key for understanding the play as well for applying them to real situations.

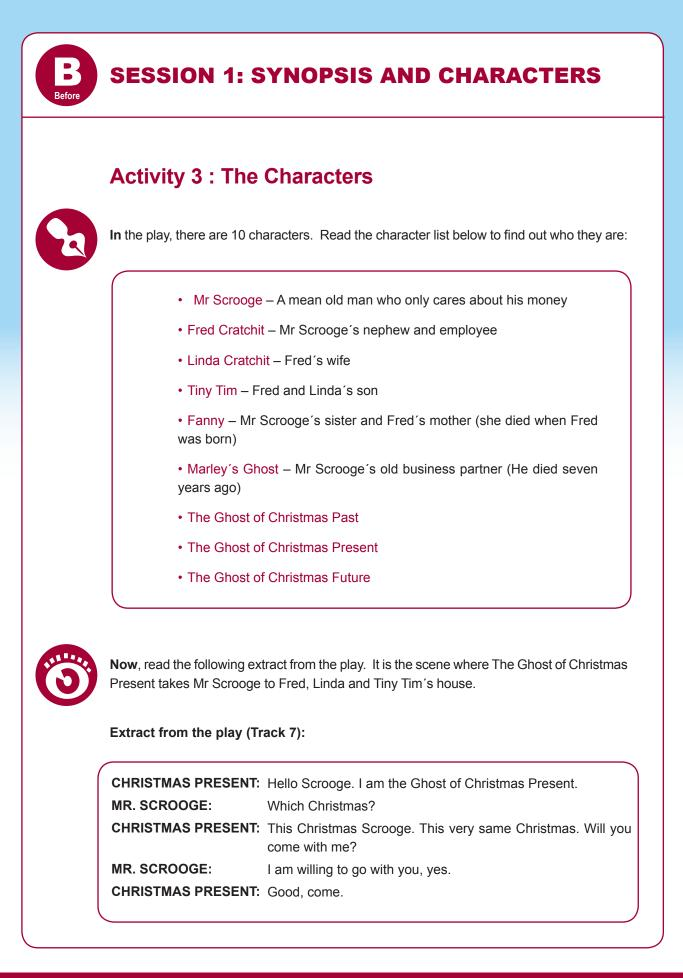
In addition to working on the four basic skills, the sessions follow a sequential order. It is important to complete every session, from the introduction of the plot to the storyline and characters, culminating in the resolution of the play. It is therefore necessary to complete the didactic worksheets before going to see the play in order to reinforce overall comprehension and, at the same time, create a sense of anticipation of what students may feel upon leaving the theatre.



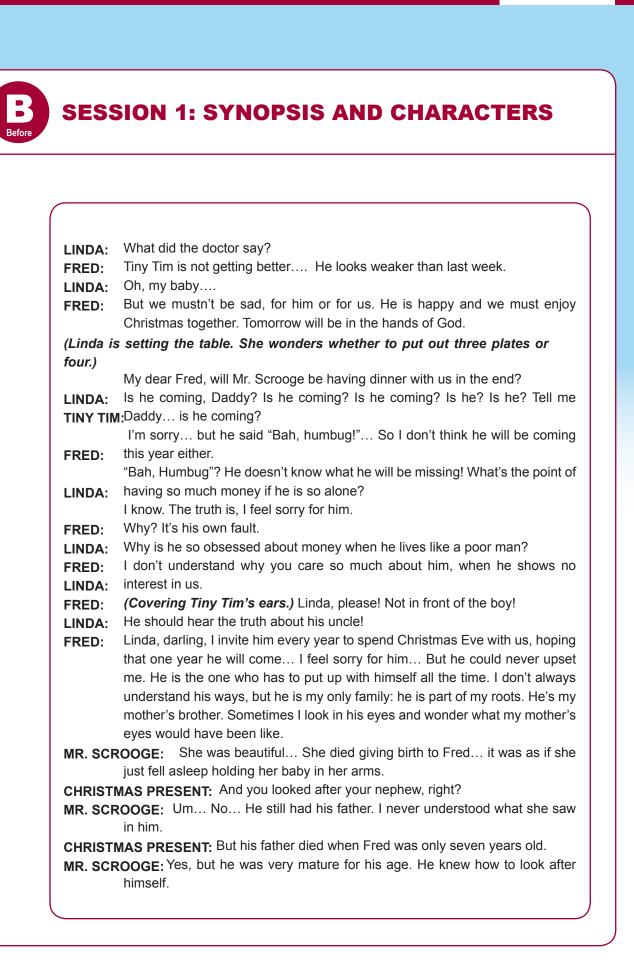


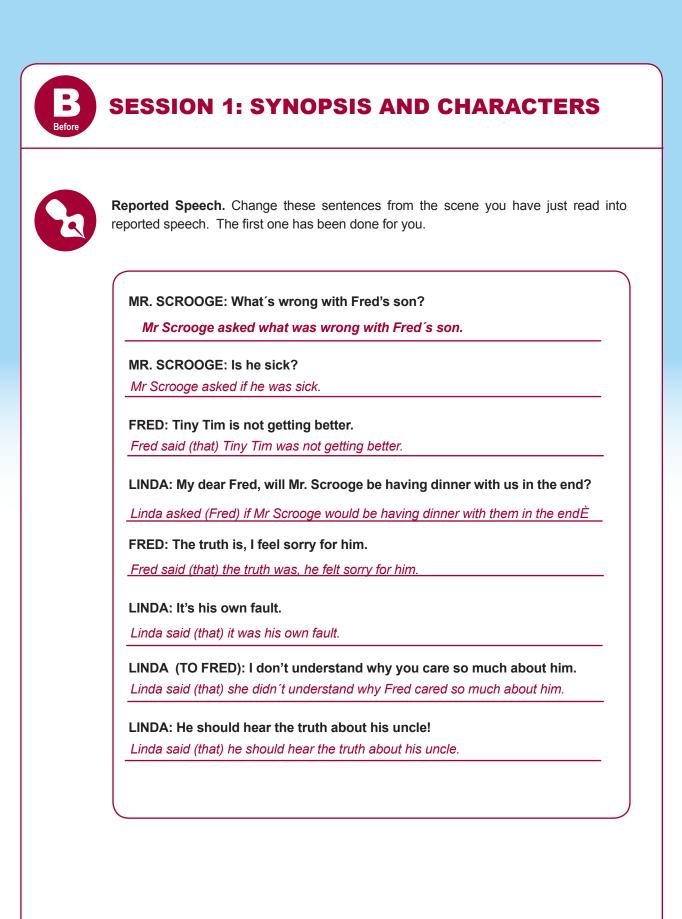


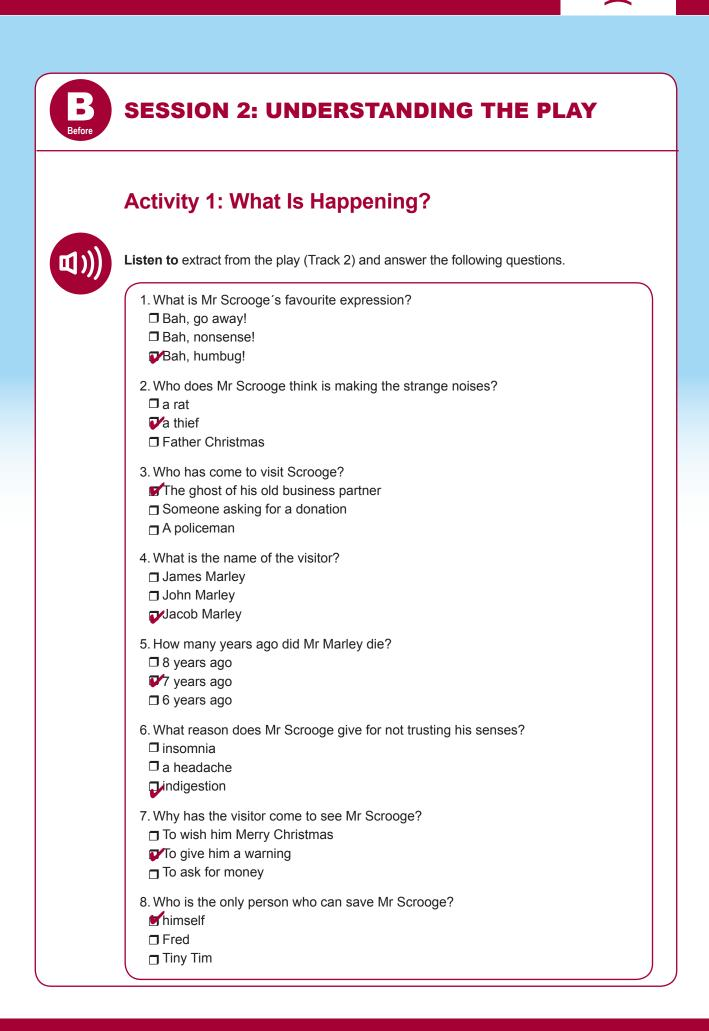
Now that you know a little bit about Charles Dickens (one of the most famous English writers in history), see what other interesting facts you can find out about him...!



squeeze of his ne Christma	a creaking sound and the mirror opens, revealing a dark passage. The into the passage as the mirror closes again. They arrive at the hou ephew, Fred. Through one of the windows we can see Linda prepart as dinner and Tiny Tim can be heard in the background.) house. Mrs Cratchit is cooking the dinner. Tiny Tim's voice is hea .)
	: Ahoy! We've arrived! Moor the boat!
LINDA:	Daddy! Tiny Tim!
(Enter Fi	red and Tiny Tim.)
FRED:	We've arrived, Captain!
MR. SCR	COGE: What's wrong with Fred's son? Why does he look so weak?
CHRIST	MAS PRESENT: Shhhh Fred told you, but you never listened to him.
MR. SCR	ROOGE: Is he sick?
CHRIST	MAS PRESENT: You'll see.
	: There were a lot of people out in the street, weren't there, Daddy?
FRED:	Yes, son.
	I: And a lady who was selling chestnuts gave me a dozen for free!
FRED:	I told him to eat some of them, but he didn't want to.
	I: They are for dinner, Mummy!
LINDA:	Thank you, dear! We will put them on the table.

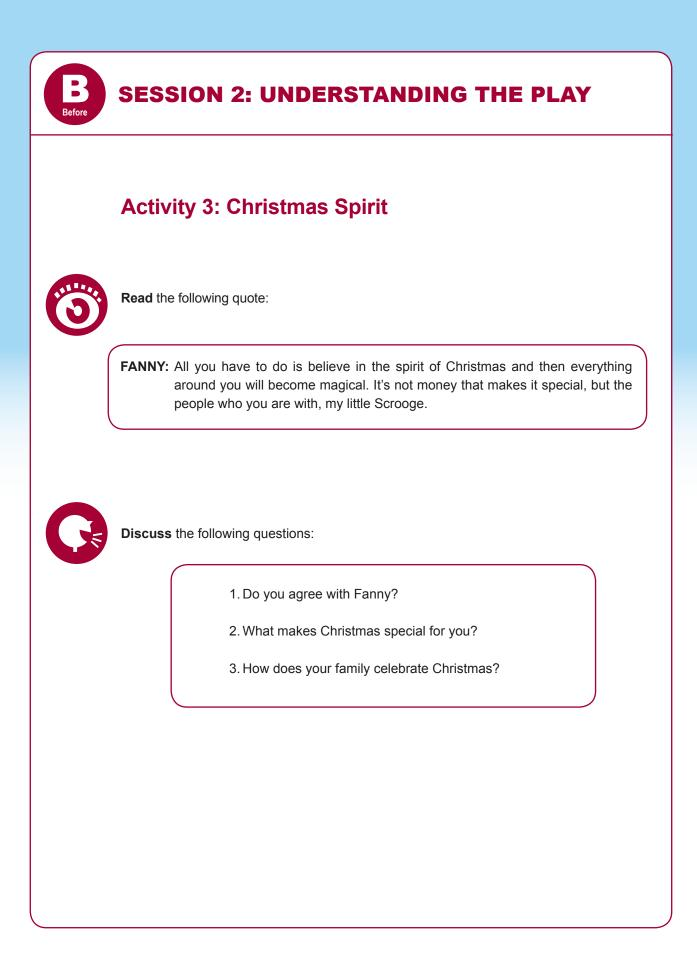


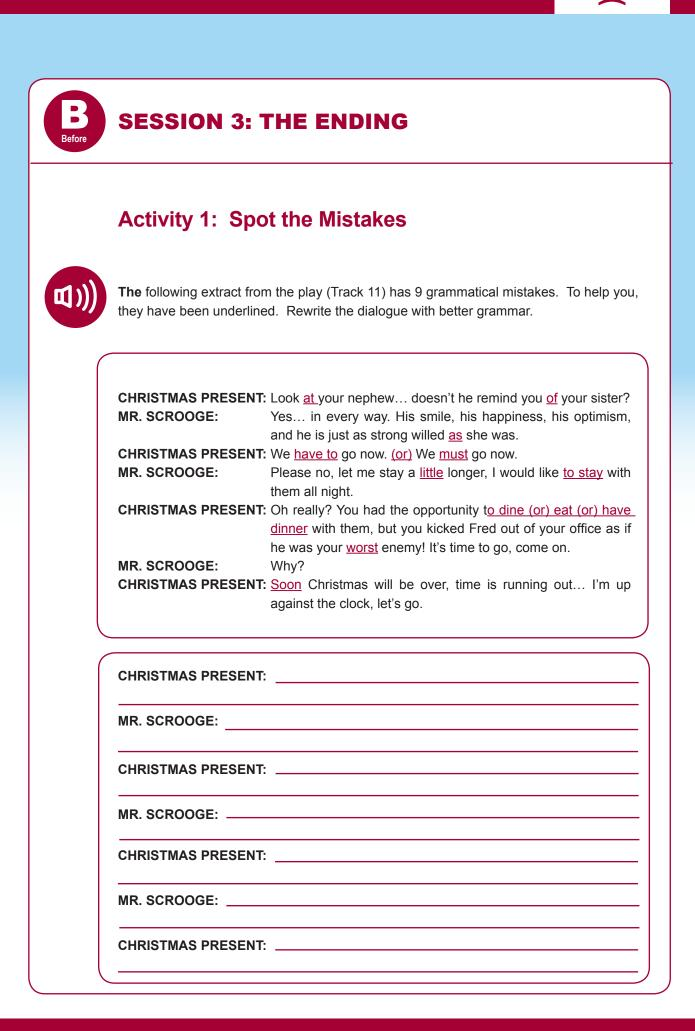




Before	SESSION 2: UNDERSTANDING THE PLAY
	Activity 2: "Christmas Time Has Come to Town"
((C	Listen to the song, "Christmas Time Has Come to Town" (Track 5) and fill in the missing words. You have been given the first letter to help you.
	CHRISTMAS TIME HAS COME TO TOWN
	Open your h <i>eart</i> ,
	open your s <u>oul</u> ,
	Christmas time, Christmas time
	has come to town.
	In every k <u>iss</u> ,
	In every w <u>ord</u> ,
	Christmas time, Christmas time
	has come to town.
	Hear the voices
	calling you,
	in every p <u>rayer,</u> ,
	in every s <u>ong</u> .
	Hear the bells,
	it's Christmas time.
	Don't be a <u>fraid</u> ,
	don't look b <u>ehind</u> .
	Open your h <u>eart</u> ,
	open your s <u>oul</u> ,
	Christmas time, Christmas time
	has come to town.

5E22101	N 2: UNDERSTANDING THE	PLAY
	In every k <u>iss</u> ,	
	in every w <u>ord</u> ,	
	Christmas time, Christmas time	
	has come to town.	
	Look through the w <u>indow</u> ,	
	it's starting to s <u>now</u> .	
	The bells are ringing,	
	you are not alone.	
	Share your b <u>read</u> ,	
	share your h <u>ome</u> ,	
	it's only Christmas	
	if you sing this song.	
	Open your h <u>e<i>art</i></u> ,	
	open your s <u>oul</u> ,	
	Christmas time, Christmas time	
	has come to town.	
	In every k <u>iss</u> ,	
	in every w <u>ord</u> ,	
	Christmas time, Christmas time	
	has come to town.	







SESSION 3: THE ENDING

Activity 2: New Words



Read the extract from the play (Track 13) where the Ghost of Christmas Future takes Mr Scrooge to see his future.

FRED: <u>Farewell</u>, my dear Uncle, you left us too soon.

LINDA: Come on, Fred.

MR. SCROOGE: I did leave them some money, right?

CHRISTMAS FUTURE: Not a <u>penny</u>. What's more, you didn't even leave money for your own funeral. Fred will have to pay for it.

MR. SCROOGE: My nephew? But he has no money!

LINDA: Are you sure you want to spend all our savings and the money for your book to pay for his funeral?

FRED: My dear, I want a <u>dignified</u> funeral for my uncle. At the end of the day he was my sister's brother. And you know what? That makes me feel good.

LINDA: They were all our savings, and your book!

MR. SCROOGE: What do you mean, all his savings?

CHRISTMAS FUTURE: It seems that your <u>nephew</u> cared for you more than you realised.

LINDA: No publishers have taken any interest in your book, that's bad luck!

FRED: It's <u>a good job</u> I didn't get <u>conned</u> by the last one, they wanted to publish my book in somebody else's name. I don't know, Honey, I've got the feeling that one day somebody will read my work and believe in me.

LINDA: Of course dear, of course. (They hug.)

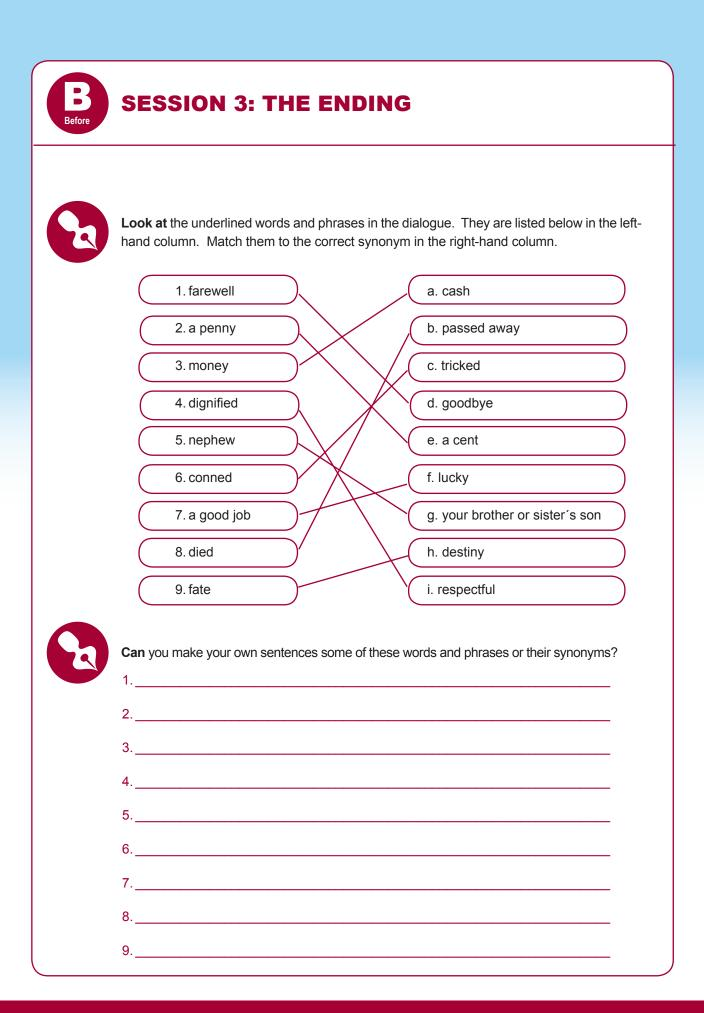
MR. SCROOGE: Why does nobody believe in him? He is a good man, look at all he did for me...

CHRISTMAS FUTURE: Yes, that is something YOU would never do.

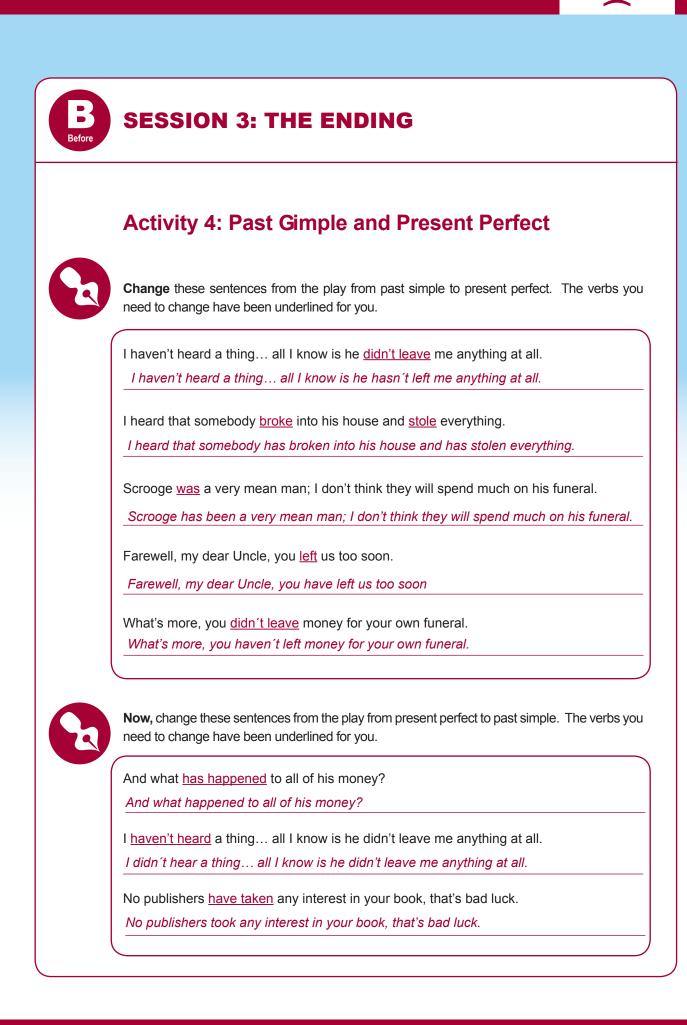
FRED: Our Tiny Tim would have loved to have read his father's book. Rest in peace, my son, wherever you are. You'll always be close to us, here in our hearts.

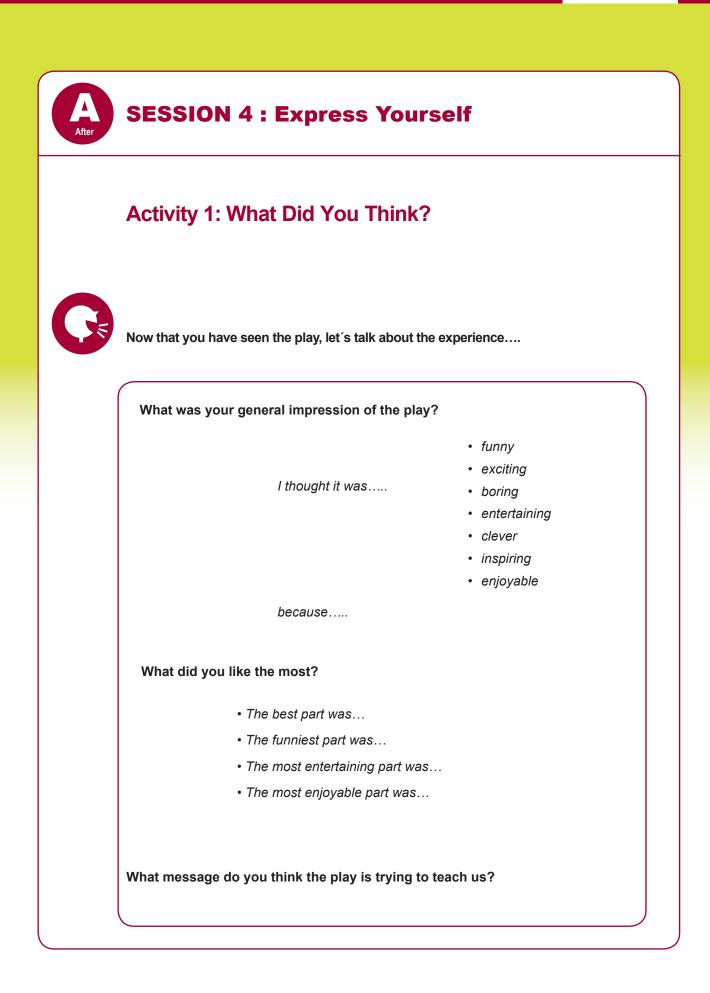
MR. SCROOGE: Tiny Tim.... He Died?

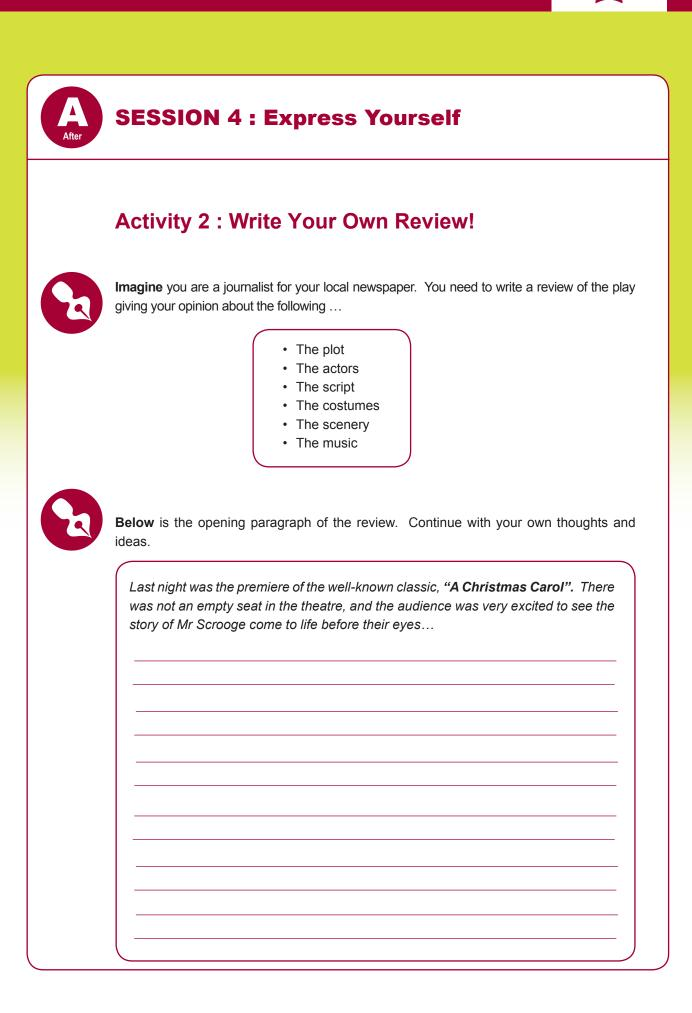
CHRISTMAS FUTURE: If everything stays in the same as it is now, this will be his <u>fate</u>. **MR. SCROOGE:** It can't be! Poor Tiny Tim! I don't want to see any more... Please, I want to go home... I can't take any more.

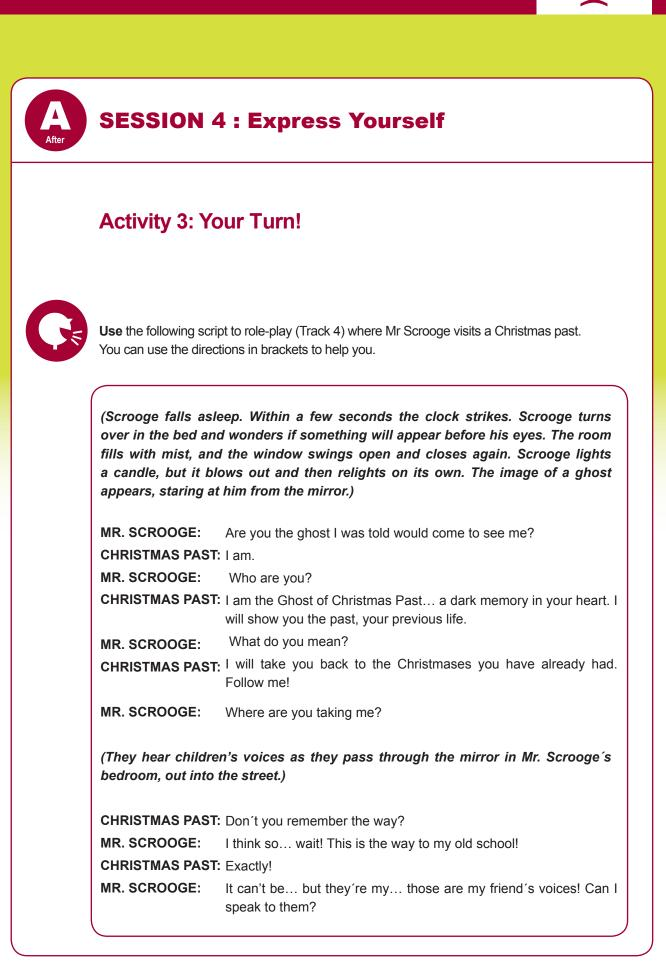


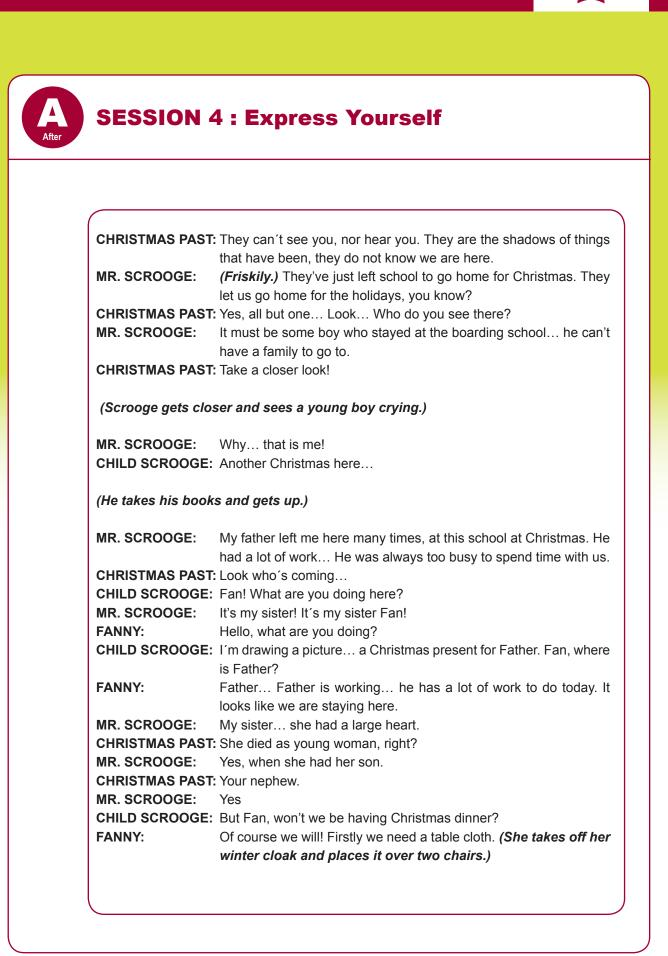










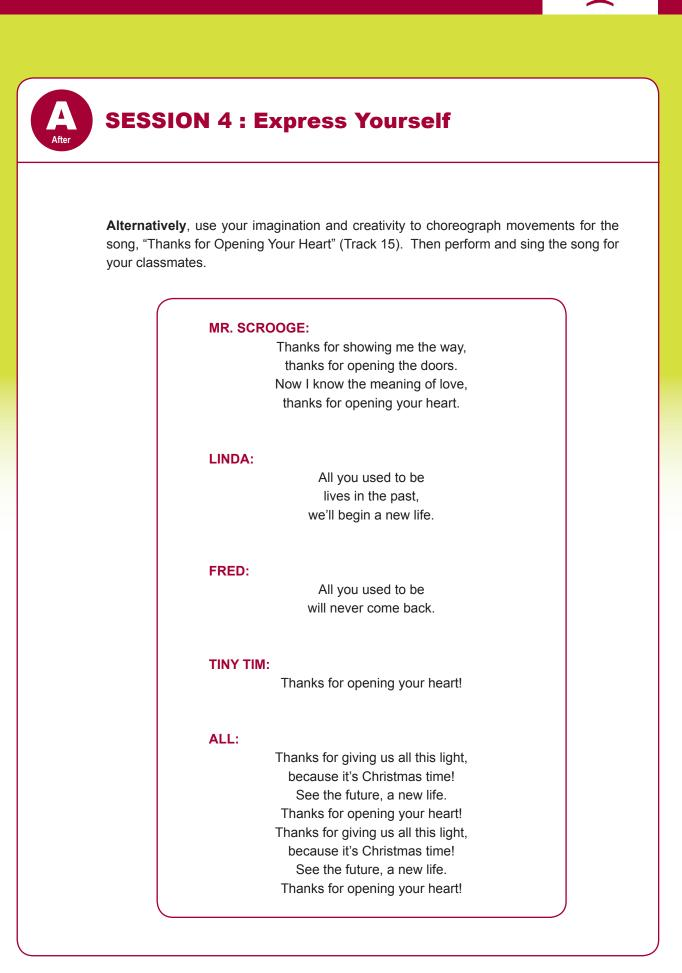


After



SESSION 4 : Express Yourself

CHILD SCROOGE: FANNY:	But Fan, that is not a table cloth, it's your winter cloak Of course it is. It's a luxury table cloth. A luxury table cloth, with
	gold borders. Isn't it pretty?
CHILD SCROOGE:	But Fan
FANNY:	If you pretend hard enough, you will see it. Doesn't it look nice?
	And we can take this precious vase, covered with jewels
CHILD SCROOGE:	What vase? This mug, Fan?
FANNY:	It's not a mug! It's beautiful Indian vase A very special Indian
	vase. Isn't it brilliant?
CHILD SCROOGE:	It's amazing, Fan and very pretty. I'd never seen it like that
	before.
FANNY:	And last but not least, we need flowers!
CHILD SCROOGE:	We need food!
FANNY:	The food is taken care of, the chef will bring it from downstairs in
	a minute Now, a Christmas table isn't a Christmas table without
	flowers for decoration. (Taking out some coloured pencils and
	placing then in the mug.)There we are! Beautiful flowers. In this
	house, money does not matter. The most important thing is that we
	are together.
CHILD SCROOGE:	But what house, Fan? We are on the street.
FANNY:	Oh, not tonight tonight we are in a great dining hall surrounded
.,	by warm fire places! Look at the splendid rug! And the table covered
	with delicacies! And look, here comes the turkey!
CHILD SCROOGE:	
FANNY:	Yes a turkey! (She says, taking out an enormous cardboard box.)
	But before we start with this piping hot turkey, (Showing the empty)
	cardboard box.) let's tuck into this bread. This bread is freshly
	baked, from a convent in South London (<i>Taking two buns from</i>
	her bag.) Mmmm! Delicious!
	Fan, it smells delicious! What a marvellous Christmas dinner!
FANNY:	Of course, you have to believe it to make it real! All you have to do
	is believe in the spirit of Christmas and then everything around you
	will become magical. It's not money that makes it special, but the
	people who you are with, my little Scrooge.



OTHER SHOWS (3° & 4° Secondary Education Stage)

The Phantom of the Opera **(In English)** Cyrano de Bergerac **(En Français)** El perro del hortelano Historia de una escalera

A Christmas Carol

Didactic Project elaborated by Nawaf Numen González





Old Scrooge does not know the true meaning of Christmas... so the bigger the illness... the bigger the show! Come to see our moving musical, which we have prepared especially for you. This classical piece of English literature will become the best-loved class of the season. Come and enjoy an unforgettable time with your pupils at this fabulous adaptation of one of Dickens' most emblematic works.

