

Didactic Project

Mon



3º & 4º PRIMARY EDUCATION STAGE

TREASURE ISLAND

0



INDEX



BEFORE THE PERFORMANCE...

SESSION 1: SYNOPSIS	3
ACTIVITY 1: A REAL PIRATE	3
ACTIVITY 2: THE BEGINNING	5
ACTIVITY 3: THE SYNOPSIS	6
SESSION 2: UNDERSTANDING THE PLAY	7
ACTIVITY 4: TREASURE MAP	7
ACTIVITY 5: WITH A HII HII HOO AND HII HII HEY	8



AFTER THE PERFORMANCE...

SESSION 3: THE ENDING	9
ACTIVITY 6: THE END OF THE PLAY AND YOUR IMPRESSIONS	9
ACTIVITY 7: TREASURE ISLAND	10




SESSION 1: SYNOPSIS AND CHARACTERS



Activity 1: A Real Pirate

Here is a picture of Captain Flint the pirate. You have a list of words and their definitions related to the vocabulary of pirates on the next page. Read it. Then, try to label all of the garments he is wearing.

Treasure Island is a play about pirates and sailors who go to find treasure. This book is going to help you learn some of the words in English about the sea, boats, pirates and treasure islands. Have you ever read any stories about pirates or have you seen any films? Tell your partner about one of these stories and then share it with the class.



Escape Room



SESSION 1: SYNOPSIS AND CHARACTERS Activity 1: A Real Pirate Below you have a list of words and their definitions related to the vocabulary of pirates. BELT: a black piece of leather clothing he wears around his waist. HOOK: it is sharp metal and he wears this instead of a hand. • SWORD: he holds this in his hand and he uses it to fight with. EYE PATCH: he is blind in one eye and he puts this on the • cover it up. PARROT: this animal sits on his shoulder and mimics things • he says. FEATHER: it comes from the parrot and he wears it in his hat. • WOODEN LEGGhe only has one leg so he has a wooden one • to help him walk. these are bones from a skeleton and mark where the treasure • is on a map. EARRING: it is made of gold and goes through his ear. • BEARD: his hair on his face. • BARBOSSA HUT: this is often black and he puts this on his head.

Escape Room



SESSION 1: SYNOPSIS AND CHARACTERS Activity 2: The beginning (1) Listen carefully to Track 4 from Scene 1. Your teacher will let you listen a few times. Then try to answer the questions below. н **TRUE O FALSE?** ż % >]a `]g`[]j Yb`U'd]YWY`cZdUdYf" H\Y`dUdYf`HY``g`H\Ya`H\Ym\UjY`ibh]``)`cĐŴcW_" & . 6]``mi[]j Yg`>]a 'U_Ymhc 'h\ Y'W Ygh' H\Y`XcWfcf'Z]bXg``chg`cZGdUb]g\'Wc]bg`WU``YX`XciV`ccbg` (]bg]XY'h Y'W Ygh' 5 hih YYbX'cZh Y'gWYbY'h Y'dc`]WY'Uff]j Y")

• What do you think will happen now? Discuss your answer in pairs.

Escape Room

Activity 3: The Synopsis					
Read the paragraph below.					
The Hispaniola was a	sailing ship. The of the				
ooat was called Captain Smolle	t and he was a skilled sailor. Billy				
	te. He liked to drink rum and he lodged				
	as working. Jim was a nice and kind boy.				
As Billy died he gave Jim a and find the treasure.	of paper, which leads him to go				
	lispaniola to find the treasure island.				
	n Smollet, the Doctor Livesey, Long				
•	d Jim the along with the				
other sailors.					
Once they on the is	sland, Silver tries to hatch a				
	le almost succeeds. There is a lot of				
fighting, but in the end Jim travels	home with the				
Now look again at the passage above	e. Try to complete the gaps from the words in the				
box below.					
• FAMOUS	CABIN BOY				
• PLAN	• CAPTAIN				
• OLD	TREASURE				
• COOK	• ARRIVE				

recursos

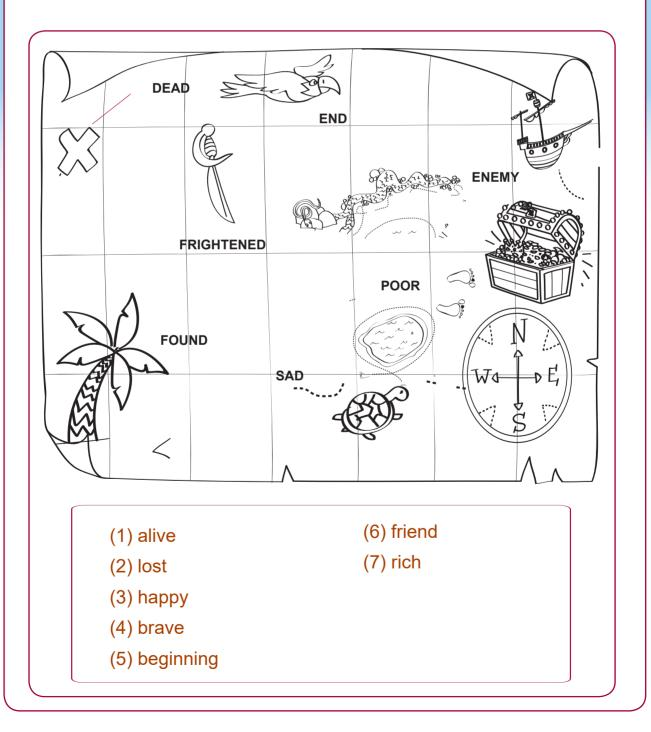


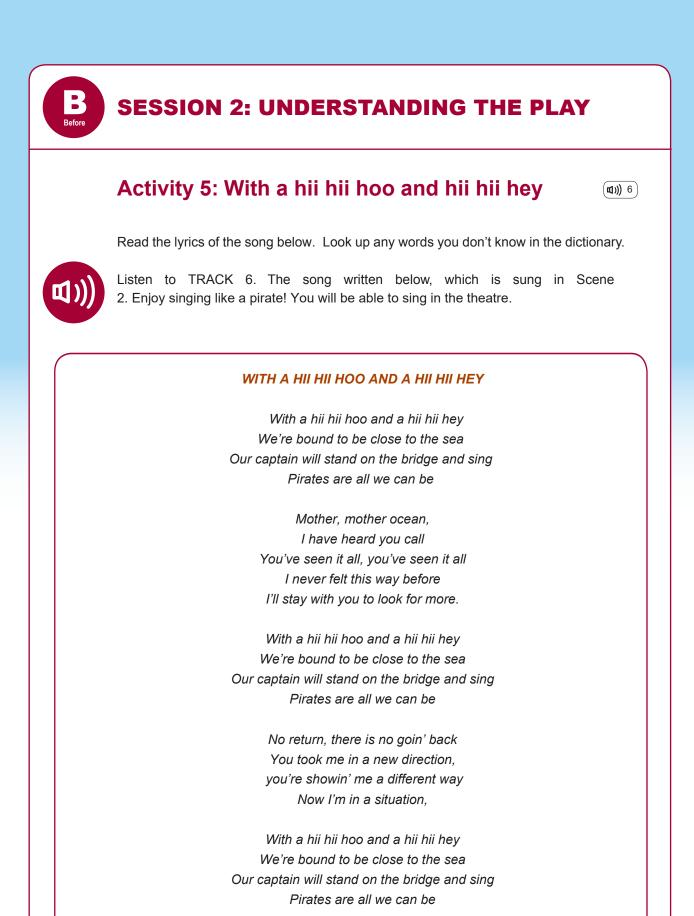
SESSION 2: UNDERSTANDING THE PLAY

Before

Activity 4: Treasure Map

Take a look! Below is a map with lots of words from the play which have been muddled up. The words are opposites. Can you draw lines on the map to match the pairs back together? The first one has been done for you.



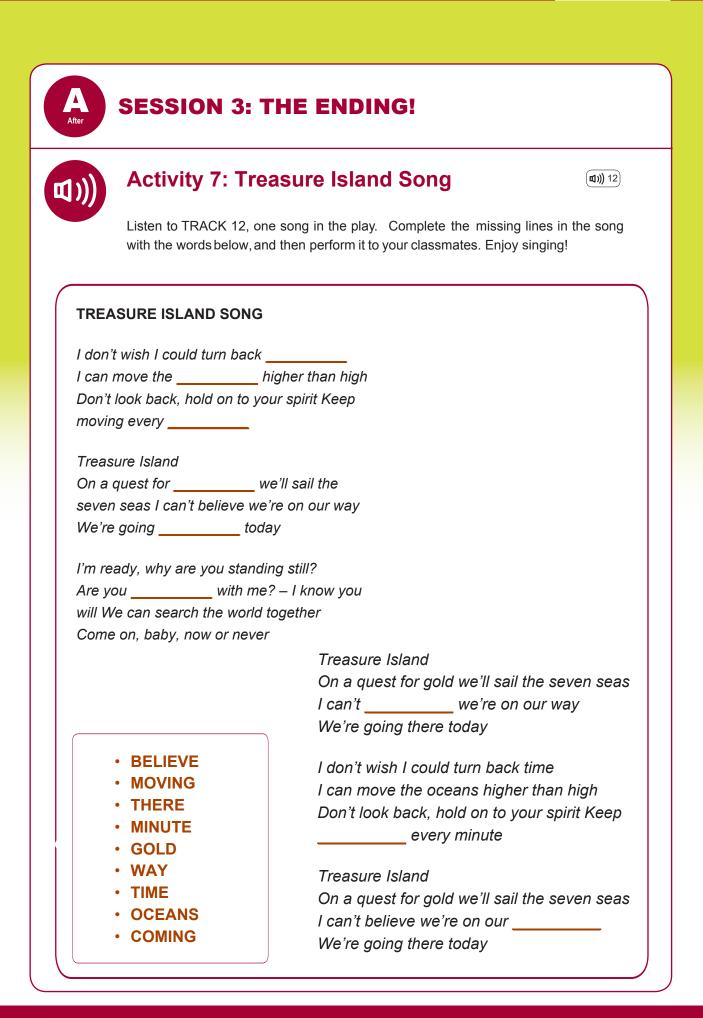


recursos



	Activity 6: The end of the play and your impression Now you have seen <i>Treasure Island</i> . Was it how you imagined it to be? Discuss in groups and then feedback to the class. <i>The box below has some words to help you get started</i>			
	What did you predict the ending to be?			
		more (+) • inventive/predictable • exciting/boring • enjoyable • fun • interesting • romantic		
	le	ss (-)		
	Did you correctly predict the e	ending of the play?		
	Yes I predicted the erNo I did not predict the	•		





HAZ TEATRING 2019-2020

CENICIENTA SOLO QUIERE BAILAR

Educación Infantil, Primer y Segundo Curso de Primaria

PUSS IN BOOTS (In English) Educación Infantil, Primer y Segundo Curso de Primaria

EL ÚLTIMO BAOBAB Tercer a Sexto Curso de Primaria, Primer y Segundo Curso de E.S.O.

EL DIARIO DE ANNA FRANK Quinto y Sexto de Primaria, E.S.O.

TREASURE ISLAND (In English) Tercer a Sexto Curso de Primaria, Primer y Segundo Curso de E.S.O.

ESCAPE ROOM (In English) Tercer a Sexto Curso de Primaria, Primer y Segundo Curso de E.S.O.

SHAKESPEARE RETURNS (In English) E.S.O., Bachillerato y Ciclos Formativos de Grado Medio

DON JUAN TENORIO E.S.O., Bachillerato y Ciclos Formativos de Grado Medio

LA CASA DE BERNARDA ALBA E.S.O., Bachillerato y Ciclos Formativos de Grado Medio

LE COEUR DE L'AVIATEUR (En Français) Tercero y Cuarto de E.S.O. y Bachillerato y Ciclos Formativos de Grado Medio

LE PETIT PRINCE (En Français) Tercer a Sexto de Primaria y Primer y Segundo Curso de E.S.O.

